

## Flash stats

Q2 2023



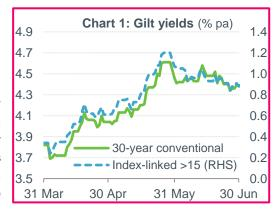


Keziah Nathania Investment Analyst

Global equities rose over the quarter; buoyed by better-than-expected earnings and AI-inspired optimism around the technology sector. Meanwhile, bond markets recorded losses as sovereign bonds yields rose on the back of expectations of higher-for-longer interest rates being needed to quell persistent inflationary pressures.

Sterling returns (%) to 30 <sup>th</sup> June 2023							
		3 mths	12 mths			3 mths	12 mths
EQUITY INDICES				STERLING BOND INDICES			
Global	FTSE All-World	3.4	11.7	Gilts (All)	FTSE	-5.4	-14.5
UK	FTSE 100	-0.3	9.1	Index-linked (All)	FTSE	-6.6	-17.0
	FTSE All-Share	-0.5	7.9	Corporates (All) in	Вохх	-3.3	-6.1
US	S&P 500	5.8	14.2	MODEL PORTFOLIO	os		
Japan	TOPIX	2.5	12.9	70% equity		0.0	4.2
Europe ex UK FTSE Dev Europe		0.6	19.4	50% equity		-1.2	0.3
Emerging	FTSE Emerging	-1.9	-3.2	30% equity		-2.4	-3.6

- Consensus forecasts for 2023 global GDP growth saw further upwards revisions in Q2, given unexpected resilience in labour markets and consumer spending. Nonetheless, with higher interest rates likely to weigh on consumer and business activity in the second half of 2023 and into 2024, growth forecasts remain relatively weak.
- Elevated inventories and weak global goods demand continue to bear down on the manufacturing sector. Meanwhile, consumer spending on services has been strong, supported by both the strength of labour markets and further drawdown from excess pandemic savings, which is now more focussed on services than goods. However, services growth has also started to slow, and June's composite PMI data suggest the recent upturn is easing, particularly in the eurozone.



• Headline CPI inflation has continued to fall in the major advanced economies but remains well above central bank targets and core inflation, which excludes volatile energy and food prices, is proving more persistent.

- UK inflation data has been particularly disappointing, with headline CPI inflation remaining at 8.7% year-on-year in May and core inflation accelerating from 6.8% to 7.1%. Equivalent CPI inflation in the US and Eurozone fell to 4.0% and 6.1% in May, but core inflation registered smaller declines, easing slightly to 5.3% year-on-year in both regions.
- Against this backdrop, the Bank of England (BoE) raised rates by 0.75% pa in Q2, to 5.0% pa, including a surprise 0.5% pa increase in June. The US Federal Reserve raised rates by 0.25% pa, to 5.25% pa, in May; pausing in June to evaluate the impact of prior tightening. The European Central Bank increased their deposit rate 3.5% pa Expectations of a shift to rate cuts evaporated over the quarter and

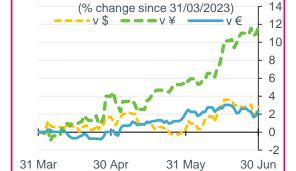
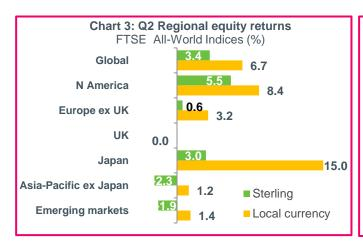


Chart 2: Sterling exchange rates

rates are now expected to remain higher-for-longer across the major advanced economies.

- UK gilt yields surged as disappointing inflation data was compounded by heavy issuance and BoE gilt sales. UK 10-year gilt yields rose sharply by 0.8% pa to 4.4% pa, while US yields rose 0.2% pa to 3.8% pa, and equivalent German yields rose 0.1% pa, to 2.4% pa UK 10-year implied inflation, as measured by the difference between conventional and inflation-linked bonds of the same maturity, was unchanged at 3.6% pa, as real and nominal yields rose by similar amounts.
- The UK investment-grade credit market experienced negative total returns as the rise in underlying gilt yields more than
  offset a fall in credit spreads. Global investment-grade credit spreads decreased by 0.1% pa to 1.4% pa, and global
  speculative-grade credit spreads decreased by 0.5% pa to 4.5% pa, benefiting from steady economic growth, reduced
  pressures in the US banking sector, and a technical tailwind from low net new issuance.
- The FTSE All World Total Return index rose 6.7% in local currency terms in Q2. Japanese equities strongly outperformed, extending their year-to-date outperformance, as the exporter-heavy index benefitted from Yen weakness. North American equities also outperformed, given their disproportionate exposure to the technology sector, which outperformed on optimism around the impact of Al adoption on future earnings. Disappointing Chinese activity data dragged down emerging markets and Asia Pacific ex-Japan. The UK was the worst performing region, as the basic materials and energy sectors, to which the UK has above average exposure, underperformed on the back of commodity price declines and global manufacturing weakness. Sterling strength also weighed on the UK index, given the high proportion of overseas earnings in the index.
- In aggregate, UK commercial property values, as measured by the MSCI UK Property Index, had fallen by over 20% in the
  12 months to end-May. Capital values have stabilised in recent months, with a modest rise in the retail and industrial
  sectors, although office values continued to decline in May. Alongside income, this led to a modest positive total return
  from the market over the guarter to end-May.





London | Birmingham | Glasgow | Edinburgh

**T** 020 7082 6000 | www.hymans.co.uk

This communication has been compiled by Hymans Robertson LLP, and is based upon their understanding of legislation and events as at date of publication. It is designed to be a general information summary and may be subject to change. It is not a definitive analysis of the subject covered or specific to the circumstances of any particular employer, pension scheme or individual. The information contained is not intended to constitute advice, and should not be considered a substitute for specific advice in relation to individual circumstances. Where the subject of this document involves legal issues you may wish to take legal advice. Hymans Robertson LLP accepts no liability for errors or ormissions or reliance on any statement or opinion.